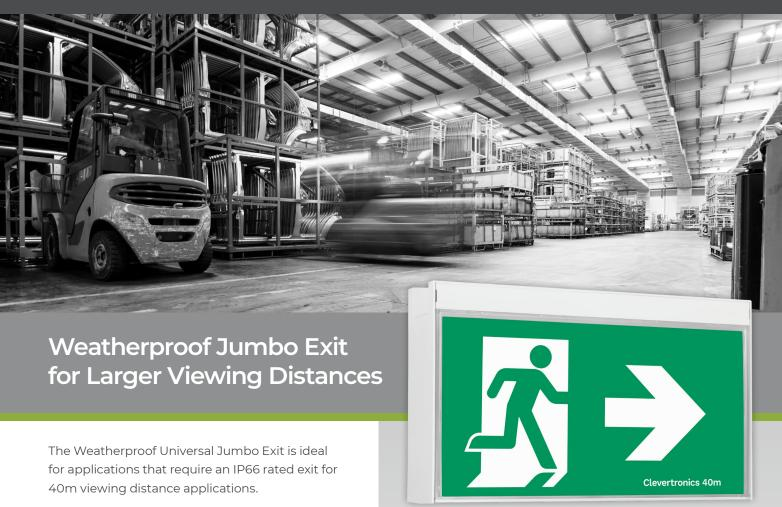


WEATHERPROOF UNIVERSAL 40M JUMBO EXIT



Featuring a robust housing with slide in diffusers and back plates for single and double sided configurations, the Weatherproof Universal Jumbo Exit is easy to install as a wall or ceiling mounted exit.

Applications



Warehouses



Factories



Car Parks



Stadiums



Halls

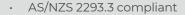


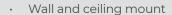
Train Stations





Features and Benefits







- · Includes all directional inserts
- · IP66
- · IK09
- Lithium Iron Phosphate or Nanophosphate® battery
- Clevertest Plus System compatible













WEATHERPROOF UNIVERSAL 40M JUMBO EXIT

ORDERING INFORMATION		LP	L10			
TEST OPTIONS / PART#	Standard	CJWELED-40	LJWELED-40			
	Clevertest Plus System compatible	Yes	Yes			
	DALI	CJWELED-40-DALI	LJWELED-40-DALI			
	Zoneworks® XT Hive	CJWELED-40-HV	LJWELED-40-HV			
Carton Quantity		1				
Weight - Single (Carton)		5.6kg (5.6kg)				
Dimensions (L x W x H)		570mm x 117mm x 340mm				
Directional Options		All Directional Inserts Included in the Box				

POWER, LAMPS AND BATTERY	LP L10			
Power Consumption (Standby / Max)	2.8W / 4.8W			
Lamp(s)	100,000 Hour LED			
Battery type	Lithium Iron Phosphate	Lithium Nanophosphate®		
Voltage (V) / Capacity (mAh)	3.2V / 3200mAh	3.3V / 2500mAh		
Charging Method	Intelligent Current Limited Constant Voltage			

TECHNICAL SPECIFICATIONS					
Operating Mode	Maintained				
Voltage (V) (Frequency (Hz))	220-240V (50Hz)				
Construction - Body / Diffuser	Polycarbonate				
Viewing Distance	40m				
Mounting Type	Wall & Ceiling / Single & Double Sided				
Operating Temperature	0°C to 40°C				
Ingress Protection Rating (IP)	IP66				
Impact Rating (IK)	IKO9				

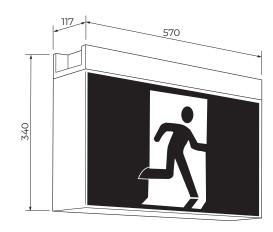
CLASSIFICATION	LP	L10			
СО	D6.3	D6.3			
C90	E4	E4			

SPACING TABLE AND MOUNTING HEIGHTS - AS/NZS 2293.1:2018 (MINIMUM LIGHT LEVEL OF 0.2 LUX)									
Classification	2.1m	2.4m	2.7m	3.0m	3.3m	3.6m	4.0m	4.5m	5.0m
D6.3	8.5	8.8	8.9	9.1	9.1	9.2	9.1	9.0	8.7
E4	6.2	6.6	6.9	7.1	7.3	7.4	7.4	0.0	0.0

For 1 lux and AS/NZS 2293.1:2005 spacing tables please visit: https://clevertronics.com.au/spacing-tables/

Based on minimum light level of 0.2 lux. Maximum allowed mounting height is 2.7m but for exceptions see AS/NZS 2293.1. Spacing classifications do not apply for theatre versions.

*Warranty information located at: https://clevertronics.com.au/warranty-statement/



Dimensions (mm)

clevertronics.co.nz clevertronics.com.au

1 Caribbean Drive, Scoresby VIC 3179 P +61 3 9559 2700 F +61 3 9559 2799 E info@clevertronics.com.au

